MARCO POLO HIGH LIFE APARTMENTS

PROJECT BY

PRIME PROPERTY GROUP


I. **DESCRIPTION**/MAJOR BENEFITS/4

- 2. INTRODUCTION/LOCATION/18
- 3. CHOICE OF PROPERTIES/29
- 4. **PLANS/**3I
- 5. INTERIORS/54
- 6. SIGNATURE FINISHES/72

SPLENDID
BEACHFRONT
DEVELOPMENT
WITH EXCLUSIVE
SEA VIEWS







A TRULY FRONT LINE LOCATION – NOTHING BETWEEN YOU AND THE SEA

MARCO POLO is a magnificent development located in one of the largest and most vibrant cities right on the beachfront in Amathunda. The prime location, direct access to the beach and spectacular sea views are just some of the upscale and unpretentious vibes that define luxury living.

The project consists of 25 units that have been carefully planned so as to astonish its residents with distinctive design and highend finishes as well as provide ultimate comfort for a unique lifestyle. The penthouses enjoy spacious roof gardens, private swimming pools and breathtaking panoramic views of the Mediterranean Sea.



MAJOR BENEFITS

- DESIGNED BY LONDON'S LEADING INTERNATIONAL ARCHITECTURE AND DESIGN STUDIO
- A TRULY FRONT LINE LOCATION NOTHING BETWEEN YOU AND THE SEA
- BREATHTAKING PANORAMIC SEA VIEWS DESIGNED TO ENJOY LIVING AT ITS BEST

- MOST PRESTIGIOUS NEIGHBORHOOD WITH THE BEST 5-START HOTELS, SIGNITURE DINING AND GOLDEN SANDY BEACHES
- HOTEL-STYLE FACILITIES:

 CONCIERGE, SPA, OUTDOOR POOL,


 HEATED INDOOR POOL, GYM

 AND UNDERGROUND PARKING




MAJOR BENEFITS

- TOP STANDARD FINISHES (HIGH DOORS 2.4 M., SECURITY ENTRANCE DOORS, ALUMINUM WINDOW FRAMES WITH THERMAL BRAKE, HIGH QUALITY BUILTIN FURNITURE)
- HIGH CEILINGS (3.15 M. NET)
- PENTHOUSES WITH PRIVATE ROOF GARDENS. SWIMMING POOLS AND JACUZZI



 ${}^{\star}\text{All 3D images consist of indicative information and the project can differ insignificantly from the displayed images}$


















INTRODUCTION

Limassol is the second largest urban area in Cyprus, located on the southern coast, with an urban population of 240 000. Limassol was built between two ancient cities – Amathus and Kourion – and during Byzantine rule it was known as Neapolis (new town). Limassol's historical centre is located around its medieval Limassol Castle and the Old Port. Today the city spreads along the Mediterranean coast and has extended much farther than the castle and port, with its suburbs stretching along the coast to Amathus.

The history of Limassol is largely associated with the Third Crusade of Richard the Lionheart, who arrived in Limassol in II9I on his way to the Holy Land. He arrested the renegade Byzantine Greek governor of Cyprus Limassol, Isaac Komnenos, taking over the entire island, and bringing the long Byzantine dominion of Cyprus to an end. Richard also celebrated his marriage with Berengaria who had received the crown as queen of England in Limasol. Richard destroyed Amathus and the inhabitants were transferred to Limassol.


Limassol has a Subtropical Mediterranean climate with warm to hot. dry summers and very mild winters, separated by short springs and autumns which are generally beautiful.




LOCATION

The project is located adjacent to the 5-star St. Raphael Resort and Marina which is located 6 miles east of Limassol centre. Being the only private Marina consisting over 230 berths for private yachts up to 30 m. LOA with a world class luxury resort. The challenge is how to harness that beauty while providing an intelligent and functional design that inspires the creativity in itself.

St. Raphael has become recognized as representing some of the world's most impressive examples for the rich and famous. From fabulous yachting and water sports to fine dining and a vibrant nightlife. An exciting mix of sports and entertainment will complement your taste for fine living. The Marina offers many facilities from basic utilities to high standard repairs and maintenance. Every detail has been meticulously designed to bring home the best of resort living.







This stunning development is built on I.58 acres (7433 m²) of land, south facing the seafront. Direct access to the coastal road at your doorstep and exquisite amenities with endless choices, but yet further enhanced by a beautiful seafront promenade leading to the Marina.








MARCO POLO is surrounded by low rise super-prime private residences which offer an unobstructed 360 degree view at a height of over IOm. The project is an elegant and outstanding example of contemporary architecture which represents luxury at its finest.

CHOICE OF PROPERTIES

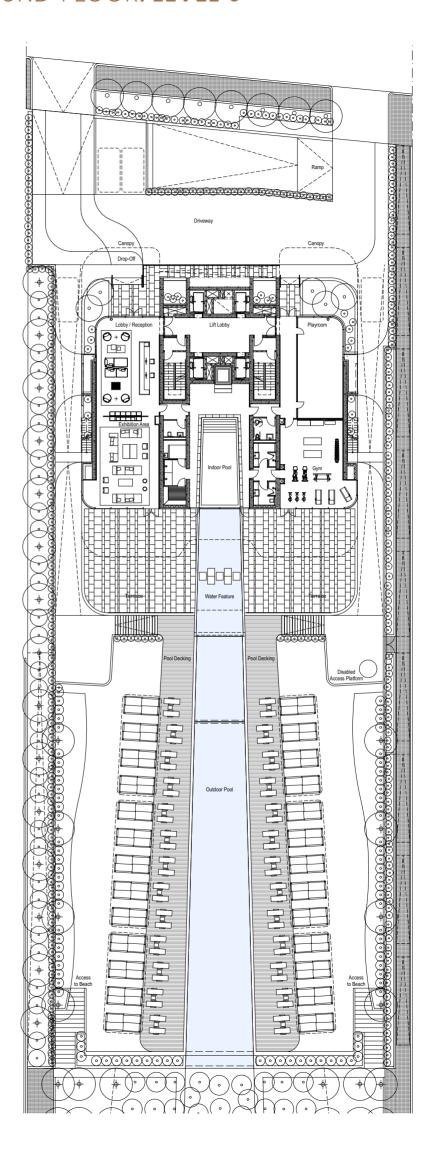
N₂	Floor	Туре	Bedrooms	Bathrooms	Parking Spaces	Indoor area sq.m.	Cov. veranda sq.m.	Uncov. veranda sq.m.	Planter area sq.m.	Roof terrace sq.m.	Pool	Private cabana sq.m.	Total area sq.m.
101		Apartmen	t 2	2	I	94.39	25.84	13.74	11.03		Common	10.78	155.78
102		Apartmen	t 2	2	I	87.73	22.77	27.10			Common	10.78	148.38
103		Apartmen	t 2	2	I	94.34	25.84	13.74	11.03		Common	10.78	155.73
201	2nd	Apartmen	t 3	3	1	131.57	45.56	23.49	11.00		Common	10.78	222.40
202		Apartmen	t 3	3	- 1	131.57	45.56	23.49	11.00		Common	10.78	222.40
301	3rd	Apartmen	t 2	2	2	94.36	25.86	11.63	10.99		Common	10.78	153.62
302		Apartmen	t 2	2	2	87.05	23.12	23.13			Common	10.78	144.08
303		Apartmen	t 2	2	I	94.32	25.86	11.63	10.99		Common	10.78	153.58
401		Apartmen	t 2	2	- 1	93.39	19.97	17.47	12.07		Common	10.78	153.68
402		Apartmen				87.47	27.95	11.90			Common	10.78	138.10
403		Apartmen	t 2	2	1	93.35	19.97	17.47	12.07		Common	10.78	153.64
501	F.1	Apartmen	t 3	3	2	138.62	38.27	7.13	5.10		Common	10.78	199.90
502	5th	Apartmen	t 3	3	I	138.62	38.27	7.13	5.10		Common	10.78	199.90
601		Apartmen	t 2	2	1	105.76	25.78	15.48	II.76		Common	10.78	169.56
602		Apartmen				99.30		30.84			Common	10.78	158.05
603		Apartmen	t 2	2	1	105.71	25.78	15.48	II.76		Common	10.78	169.51
701		Apartmen	t 3	3	I	126.66	45.56	32.64	12.04		Common	10.78	227.68
702	7th	Apartmen	t 3	3	I	126.66	45.56	32.64	12.04		Common	10.78	227.68
801	ı	Apartmen	t 2	2	1	94.38	25.84	11.61	12.32		Common	10.78	154.93
802		Apartmen				87.09	23.08	23.13			Common	10.78	144.08
803		Apartmen	t 2	2	1	94.33	25.84	11.61	12.32		Common	10.78	154.88
90I 902	9th	Apartmen	t 3	3	I	126.46	43.25	25.48	13.51		Common	10.78	219.48
		Apartmen	t 3	3	I	126.46	43.25	25.48	13.51		Common	10.78	219.48
1001	I0th IIth	Penthouse Auxiliary		3	2	134.59	43.59	20.24	5.54	141.33	Private	10.78	409.92
1002	I0th IIth	Penthouse Auxiliary	3	3	2	134.59	43.59	20.24	5.54	141.33	Private	10.78	409.92

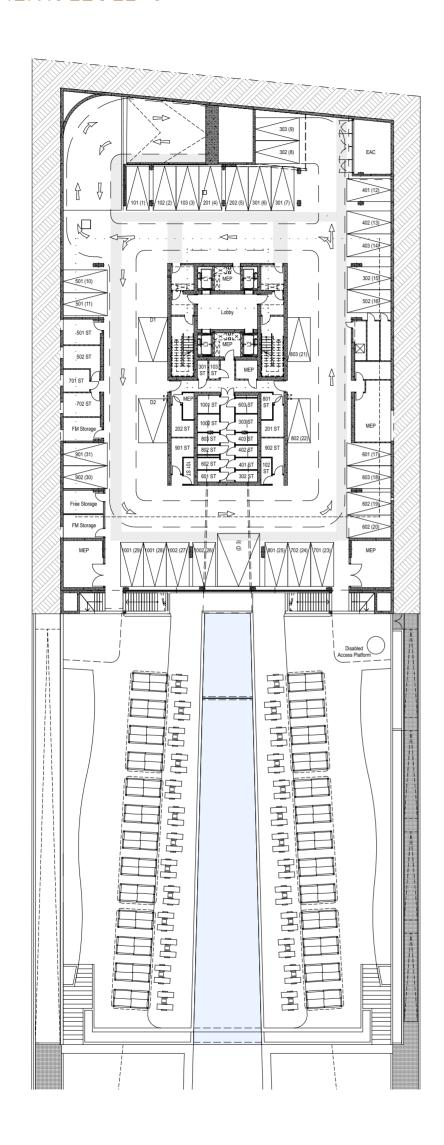


GROUND FLOOR/LEVEL O



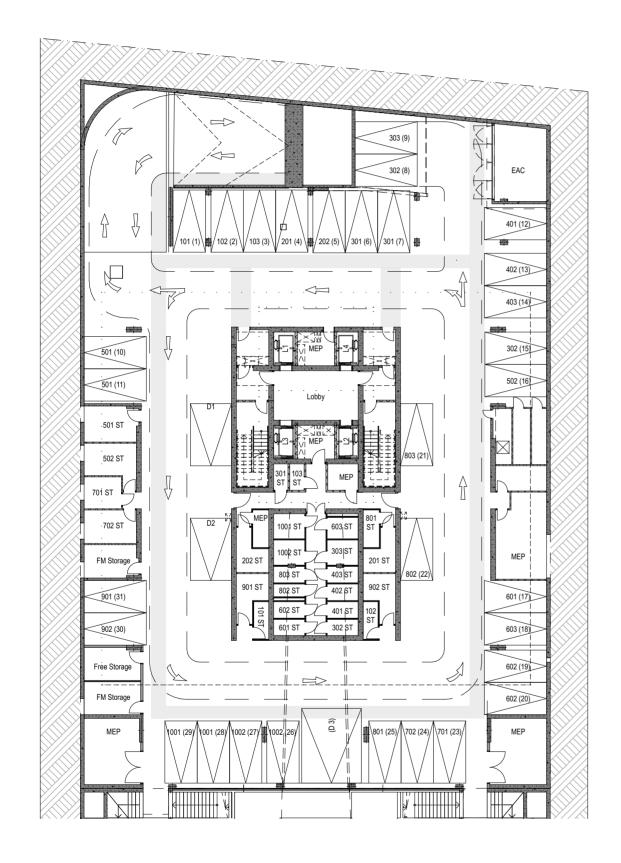


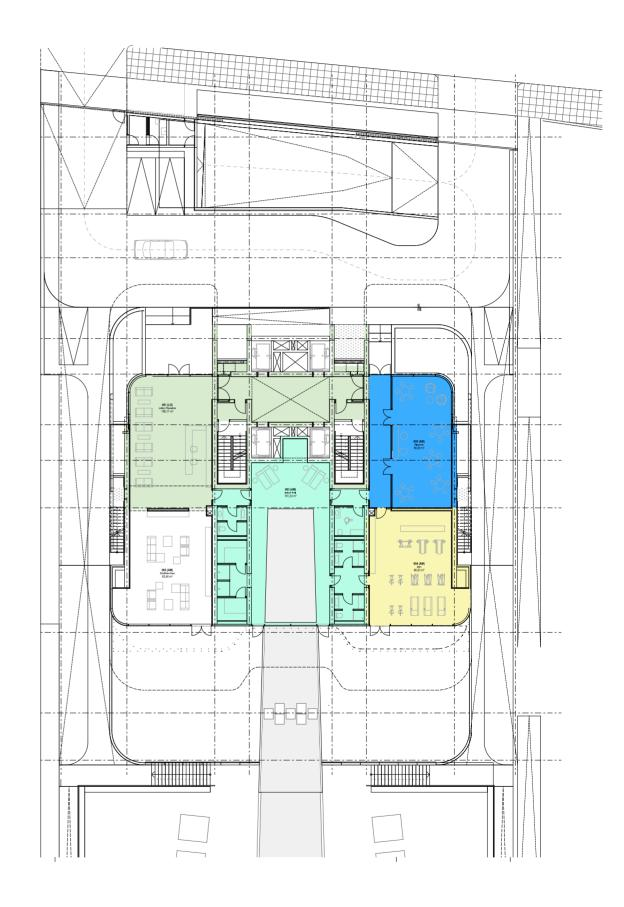








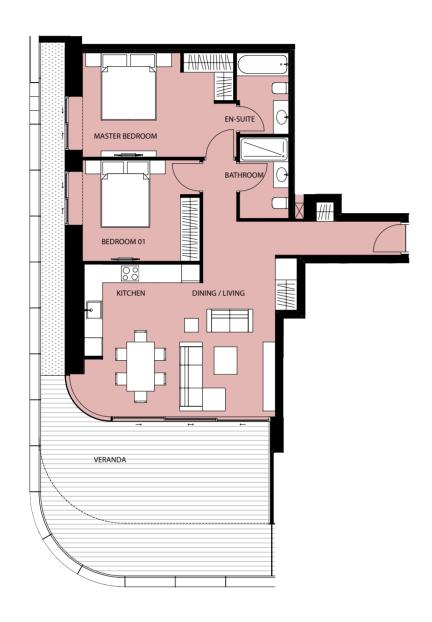


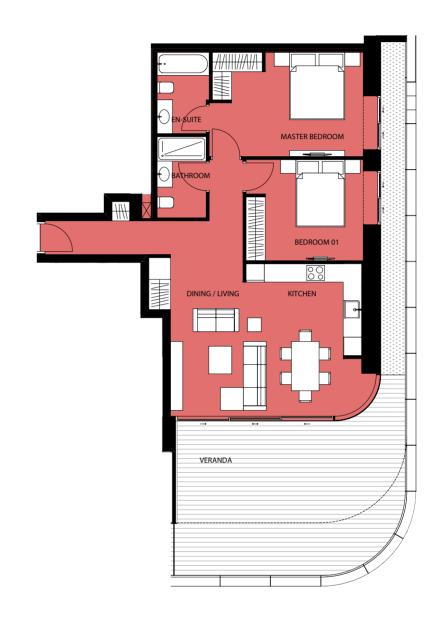




2 BEDROOM APARTMENT (EAST)/TYPE A







APARTMENT

TOTAL AREA

Living/Dining/Kitchen Master Bedroom En-suite Bedroom Ol Bathroom 101, 301, 801

From I43.I8 to I45.58 sq.m.

5.00 m x 6.25 m 3.40 m x 4.95 m 1.70 m x 2.65 m 3.30 m x 3.85 m 1.60 m x 2.65 m Floorplan location - Levels 0I, 03, 08



APARTMENT

TOTAL AREA

Veranda From
Living/Dining/Kitchen
Master Bedroom
En-suite
Bedroom 01
Bathroom

103, 303, 803

From I43.I4 to I45.26 sq.m.

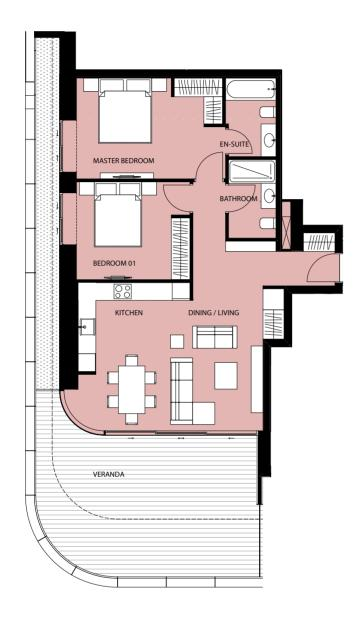
7.43 to 39.55 sq.m. 5.00 m x 6.25 m 3.40 m x 4.95 m 1.70 m x 2.65 m 3.30 m x 3.85 m 1.60 m x 2.65 m Floorplan location - Levels 01, 03, 08

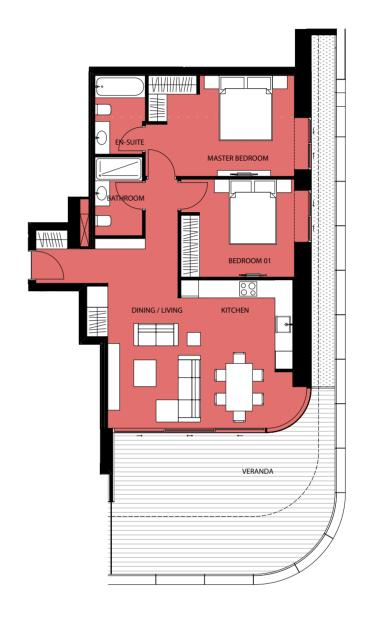


LEVEL 04

2 BEDROOM APARTMENT (EAST)/TYPE A







APARTMENT

TOTAL AREA

Veranda Living/Dining/Kitchen Master Bedroom En-suite Bedroom OI Bathroom

401

142.93 sq.m.

37.42 sq.m. 5.00 m x 6.25 m 3.40 m x 4.95 m 1.70 m x 2.65 m 3.30 m x 3.85 m 1.60 m x 2.65 m

Floorplan location - Level 04



APARTMENT

TOTAL AREA

Veranda Living/Dining/Kitchen Master Bedroom En-suite Bedroom OI Bathroom

403

142.88 sq.m.

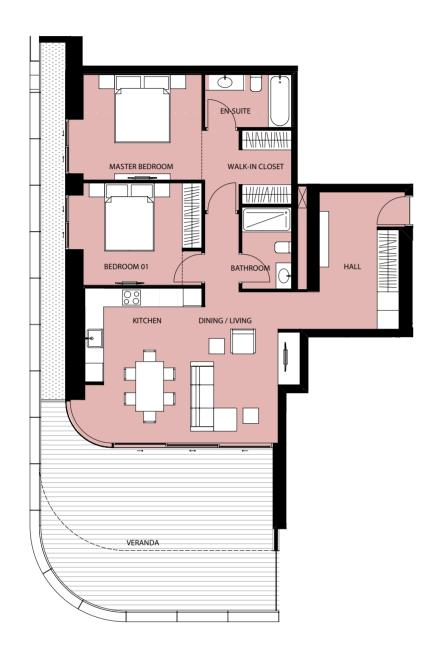
37.42 sq.m. 5.00 m x 6.25 m 3.40 m x 4.95 m 1.70 m x 2.65 m 3.30 m x 3.85 m 1.60 m x 2.65 m Floorplan location - Level 04

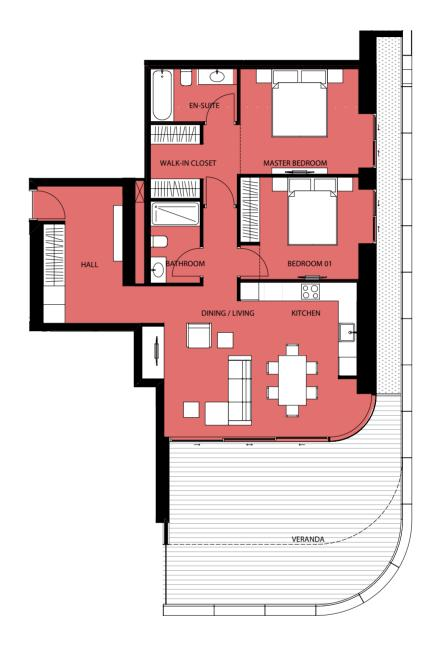


LEVEL 06

2 BEDROOM APARTMENT (EAST)/TYPE A







APARTMENT

TOTAL AREA

Veranda
Hall
Living/Dining/Kitchen
Master Bedroom
Walk-in Closet
En-suite
Bedroom Ol
Bathroom

60I

158.68 sq.m.

41.23 sq.m. 2.55 m x 4.40 m 5.00 m x 6.25 m 3.45 m x 5.00 m 1.60 m X 2.40 m 1.70 m x 2.80 m 3.30 m x 3.85 m 1.60 m x 2.70 m

Floorplan location - Level 06



APARTMENT

TOTAL AREA

Veranda
Hall
Living/Dining/Kitchen
Master Bedroom
Walk-in Closet
En-suite
Bedroom Ol
Bathroom

603

158.63 sq.m.

41.23 sq.m.
2.55 m x 4.40 m
5.00 m x 6.25 m
3.45 m x 5.00 m
1.60 m X 2.40 m
1.70 m x 2.80 m
3.30 m x 3.85 m
1.60 m x 2.70 m

Floorplan location - Level 06



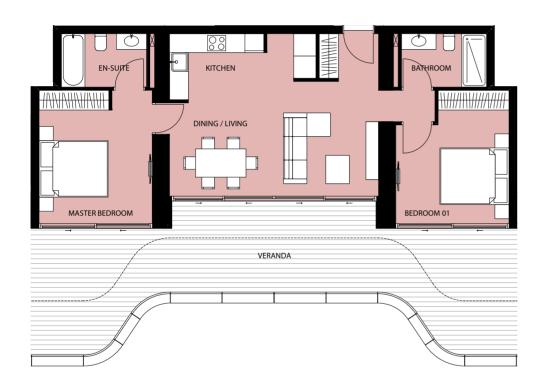
2 BEDROOM APARTMENT/TYPE B

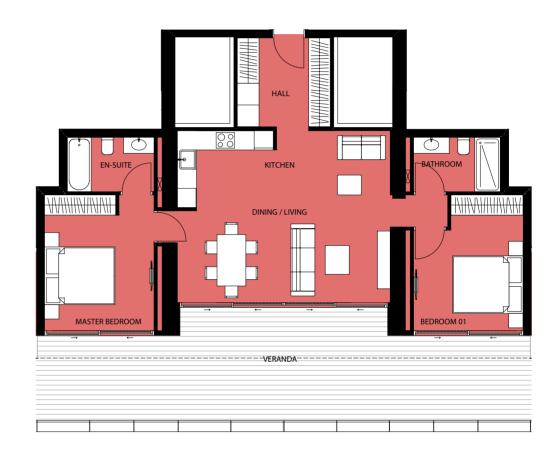
LEVEL 06

2 BEDROOM APARTMENT/TYPE B









APARTMENT

TOTAL AREA

Veranda Living/Dining/Kitchen Master Bedroom En-suite Bedroom OI Bathroom 102, 302, 402, 802

Floorplan location - Levels OI, O3, O4, O8

From 127.28 to 137.60 sq.m.

From 39.85 to 49.83 sq.m. 5.15 m x 6.65 m 3.60 m x 4.20 m 1.70 m x 2.70 m 3.60 m x 4.20 m 1.70 m x 2.70 m



APARTMENT

TOTAL AREA

Veranda Living/Dining/Kitchen Master Bedroom En-suite Bedroom 01 Bathroom 602

147.73 sq.m.

47.94 sq.m.
5.40 m x 6.65 m
3.40 m x 4.10 m
1.70 m x 2.70 m
3.40 m x 4.10 m
1.70 m x 2.70 m

Floorplan location - Levels 06



LEVEL 02

3 BEDROOM APARTMENT (EAST)/TYPE C







APARTMENT

TOTAL AREA

Veranda 69.01 sq.m. Living/Dining/Kitchen 5.00 m x 7.95 m 3.20 m x 3.85 m Master Bedroom 1.90 m x 2.35 m Walk-in Closet 1.90 m x 2.40 m En-suite Bedroom 01 3.40 m x 3.45 m Walk-in Closet OI 1.60 m x 2.20 m 1.60 m x 2.40 m En-suite OI 3.30 m x 3.85 m Bedroom 02 Bathroom 1.60 m x 2.40 m

201

211.66 sq.m.

Floorplan location - Level 02



APARTMENT

TOTAL AREA

Veranda 69.01 sq.m. Living/Dining/Kitchen 5.00 m x 7.95 m 3.20 m x 3.85 m Master Bedroom I.90 m x 2.35 m Walk-in Closet I.90 m x 2.40 m En-suite Bedroom 0I 3.40 m x 3.45 m Walk-in Closet 01 1.60 m x 2.20 m En-suite OI 1.60 m x 2.40 m Bedroom 02 3.30 m x 3.85 m Bathroom 1.60 m x 2.40 m

202

211.66 sq.m.

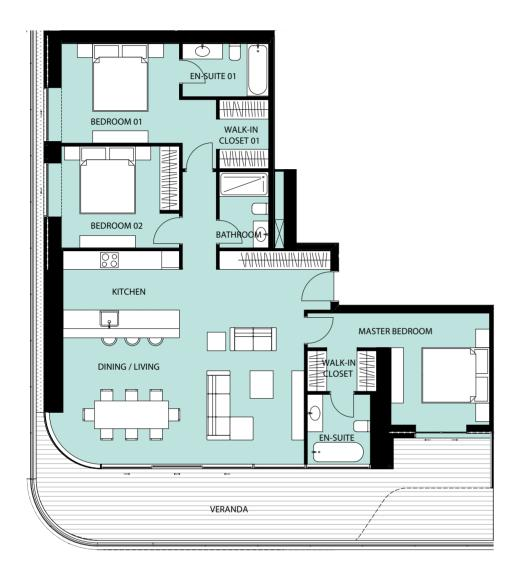
Floorplan location - Levels 02

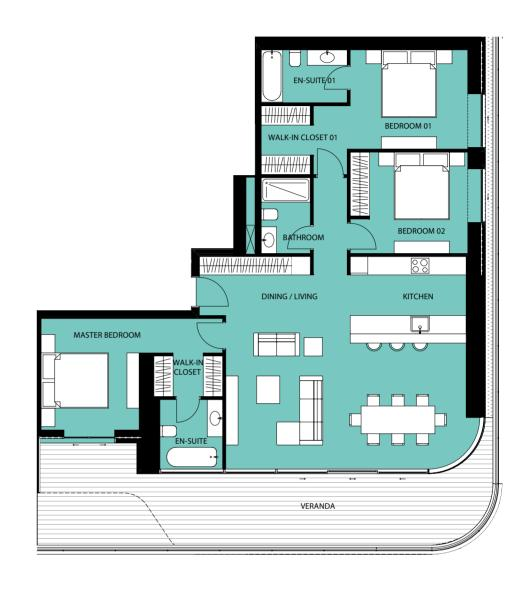


LEVEL 05

3 BEDROOM APARTMENT (EAST)/TYPE C







APARTMENT

TOTAL AREA

Veranda 45.36 state Living/Dining/Kitchen 6.65 m Master Bedroom 3.20 m Walk-in Closet I.30 m En-suite 2.05 m Bedroom 0I 3.40 m Walk-in Closet 0I I.60 m En-suite 0I I.70 m Bedroom 02 3.30 m Bathroom I.60 m

501

183.98 sq.m.

45.36 sq.m.
6.65 m x 7.80 m
3.20 m x 3.80 m
1.30 m x 2.25 m
2.05 m x 2.25 m
3.40 m x 3.80 m
1.60 m x 2.20 m
1.70 m x 2.80 m
3.30 m x 3.85 m
1.60 m x 2.40 m

Floorplan location - Level 05



APARTMENT

TOTAL AREA

Veranda Living/Dining/Kitchen

Master Bedroom
Walk-in Closet
En-suite
Bedroom OI
Walk-in Closet OI
En-suite OI
Bedroom O2
Bathroom

502

183.97 sq.m.

45.36 sq.m.
6.65 m x 7.80 m
3.20 m x 3.80 m
1.30 m x 2.25 m
2.05 m x 2.25 m
3.40 m x 3.80 m
1.60 m x 2.20 m
1.70 m x 2.80 m
3.30 m x 3.85 m
1.60 m x 2.40 m

Floorplan location - Levels 05





3 BEDROOM APARTMENT (EAST)/TYPE C







APARTMENT

TOTAL AREA

Veranda From
Living/Dining/Kitchen
Master Bedroom
Walk-in Closet
En-suite
Bedroom 0I
Walk-in Closet 0I
En-suite 0I
Bedroom 02
Bathroom

701, 901

From 208.68 to 215.87 sq.m.

68.68 to 78.18 sq.m.
6.90 m x 7.80 m
3.20 m x 3.70 m
1.35 m x 2.25 m
2.00 m x 2.05 m
3.40 m x 3.40 m
1.50 m x 2.30 m
1.60 m x 2.40 m
3.30 m x 3.85 m
1.60 m x 2.40 m

Floorplan location - Level 07. 09



APARTMENT

TOTAL AREA

Veranda From
Living/Dining/Kitchen
Master Bedroom
Walk-in Closet
En-suite
Bedroom 0I
Walk-in Closet 0I
En-suite 0I
Bedroom 02
Bathroom

702, 902

From 208.69 to 215.84 sq.m.

68.68 to 78.18 sq.m.
6.90 m x 7.80 m
3.20 m x 3.70 m
1.35 m x 2.25 m
2.00 m x 2.05 m
3.40 m x 3.40 m
1.50 m x 2.30 m
1.60 m x 2.40 m
3.30 m x 3.85 m
1.60 m x 2.40 m

Floorplan location - Level 07. 09



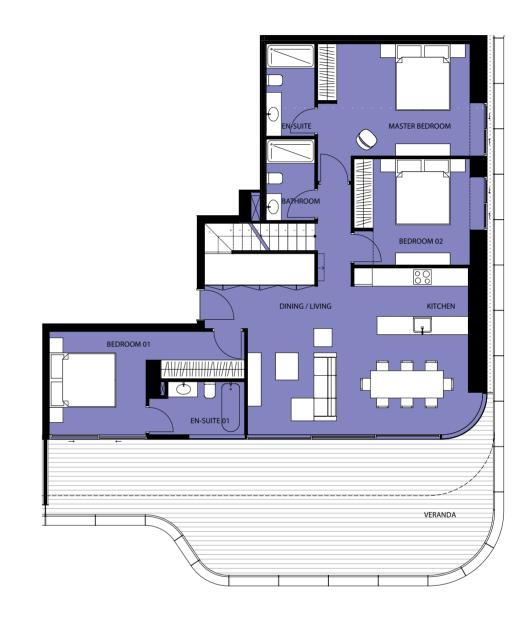
PENTHOUSE (LOWER LEVEL WEST)/TYPE D

LEVEL 10

PENTHOUSE (LOWER LEVEL EAST)/TYPE D







APARTMENT

TOTAL AREA

Veranda
Living/Dining/Kitchen
Master Bedroom
En-suite
Bedroom 0I
En-suite 0I
Bedroom 02
Bathroom

1001

409.92 sq.m.

57.85 sq.m. 5.50 m x 7.30 m 3.70 m x 5.00 m 1.60 m x 3.05 m 3.20 m x 3.40 m 1.80 m x 3.15 m 3.50 m x 3.85 m 1.60 m x 2.70 m Floorplan location - Level 10



APARTMENT

TOTAL AREA

Veranda
Living/Dining/Kitchen
Master Bedroom
En-suite
Bedroom 0I
En-suite 0I
Bedroom 02
Bathroom

1002

409.92 sq.m.

57.85 sq.m. 5.50 m x 7.30 m 3.70 m x 5.00 m 1.60 m x 3.05 m 3.20 m x 3.40 m 1.80 m x 3.15 m 3.50 m x 3.85 m 1.60 m x 2.70 m Floorplan location - Level IO

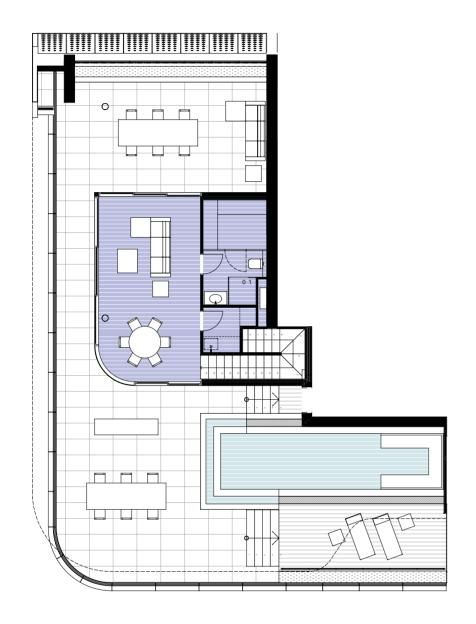


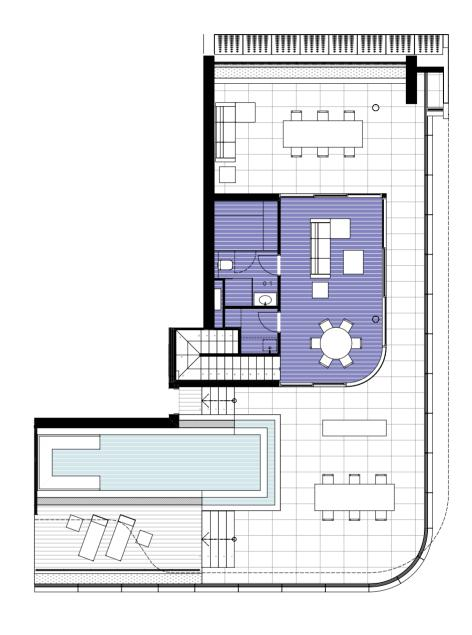
PENTHOUSE (UPPER LEVEL WEST)/TYPE D

LEVEL II

PENTHOUSE (UPPER LEVEL EAST)/TYPE D







APARTMENT

TOTAL AREA

Rooftop Veranda Covered Veranda Living/Dining Bathroom OI Sauna Pantry

1001

409.92 sq.m.

141,33 sq.m. 8.98 sq.m 3.85 m x 7.00 m 2.05 m x 2.40 m 1.85 m x 2.40 m 1.70 m x 2.00 m

Floorplan location - Level II



APARTMENT

TOTAL AREA

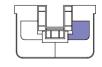
Rooftop Veranda Covered Veranda Living/Dining Bathroom OI Sauna Pantry

1002


409.92 sq.m.

141.33 sq.m.
8.98 sq.m
3.85 m x 7.00 m
2.05 m x 2.40 m
1.85 m x 2.40 m
1.70 m x 2.00 m

Floorplan location - Level II








LOBBY


The concierge sits at a reception desk to greet residents and guests alike. Inspirational creation along with breathtaking glow that blends colour, texture and dynamic light effects.



Enjoy the privacy and comfort of your own apartment as well as the full range of hotel facilities along with an ambiance that expresses sophistication. This astounding entrance space creates an atmosphere of elegance and luxury.



 ${}^{\star}\text{All 3D images consist of indicative information and the project can differ insignificantly from the displayed images}$





INDOOR SWIMMING POOL


Marco Polo's residents will enjoy luxurious spa and health facilities such as a tranquil heated indoor swimming pool and gym. The indoor heated pool gives ample natural light through large floor to ceiling windows expressing a picturesque view of contemporary designed gardens.



DUPLEX

Each designing luxury duplex enjoys spacious private verandas with sew views and exquisite quality layouts which will leave those who value their lives in true comfort and style. Every duplex is delivered with signature top standard finishes: semi-solid parquet floors, natural stone walls and floors in the bathrooms, high ceilings and two-tier windows, through which the space will be filled with ample natural light.






Marco Polo offers a private enclave of luxury contemporary dining where breathtaking views over Limassol's Mediterranean sea define a style of living that embraces both elegance and natural beauty. Floor to ceiling windows ready to be enriched by your vision expresses a sensational lifestyle experience.

Combined open plan kitchen, living and dining spaces reflect a contemporary approach to food preparation and entertaining. Marco Polo expresses a heaven on earth that offers the chic elite lifestyle that simply defines luxury living.

65`




Surrounded by endless crystal blue waters of the Mediterranean sea. Marco Polo luxury residences have been designed to enhance your senses of vision by using sensational water views as your backdrop.














All Marco Polos residences welcome you with exquisite efficient functional floor plans.top of the line luxury finishes, gourmet quality kitchens, luxuriously appointed baths, and floor to ceiling windows enhanced by stunning views of our endless crystal clear waters.






NOTE: Movable furniture, home appliances & interior items are extras

ELEGANCE PACKAGE

EVERY PROPERTY IS DELIVERED WITH SIGNATURE TOP STANDARD FINISHES:

- | Fully completed finishings
- I Semisolid parquet floors in each room
- I Floor and walls in the toilets and bathrooms is natural stone
- | High ceilings (3.15 m.)
- I Security and fireproof entrance doors
- | Intercom system
- | Water underfloor heating
- | Central VRF conditioning

- | High standard sanitary ware from European brands
- Thermal aluminium window frames with double glazing
- | High standard kitchen cabinets
- | High standard wardrobes from European brands
- | Soft closers for kitchen units
- | Penthouses enjoy private roof terraces with pools



NOTE: Movable furniture, home appliances & interior items are extras

SIGNATURE PENTHOUSES

WE HAVE REIMAGINED THE IDEA OF WHAT A PENTHOUSE SHOULD REPRESENT. THE SIGNATURE PENTHOUSES ARE FEATURED ALMOST IN ALL APARTMENT DEVELOPMENTS AND REPRESENT THE BEST CHOICE FOR A DEMANDING AND SOPHISTICATED CUSTOMER WHO EXPECTS THE BEST OF COMFORT, STYLE AND PRIVACY.

THE SIGNATURE PENTHOUSES:

| Sizable roof space

| Decking floors

I Mosaic tiled swimming pool with jacuzzi

| Barbecue



